## DIN RAIL / PANEL MOUNT



Single Element 0.1 - 600 VDC Input Range

If you need a relay output, use a **CR3595**. See Section for Details.

The **CR5300** Series, DC Voltage Transducers and Transmitters, are designed to provide an output DC signal that is proportional to the input DC voltage. These devices are especially suited for applications with a current shunt to monitor DC current.

### **Applications**

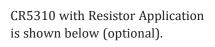
Power Supply over/under sensing Battery chargers and systems Mobile applications Power sensing

#### **Features**

Output isolated from input Available with 0-5 VDC, 0-10 VDC or 4 - 20 mADC outputs 35mm DIN rail or panel mount Connection diagram printed on case

#### Regulatory Agencies

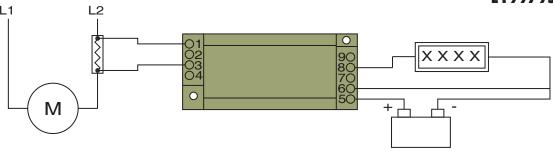
Recognized to meet UL 61010B-1 Constructed to meet CAN/CSA-C22.2, No. 61010-1-2004 Meets requirement of IEC 61010-1 and BS EN 61010-1











Add suffix for input range

PART NUMBERS						
CR5310	-		Single Element with $\pm~5$ VDC output			
CR5311	-		Single Element with $\pm~10$ VDC output			
CR5320	-		Single Element with 4 - 20 mADC output			
			·			

NOTE: CR5300 Series is available with 12V Power Supply. Use same application as 24V Power Supply.

Example Part Number: CR5310-300-12V

1 - 0-1 VDC

5 - 0-5 VDC 10 - 0-10 VDC 50 - 0-50 VDC 150 - 0-150 VDC 200 - 0-200 VDC

Ranges available up to and including 1,000 VDC

E-mail: sales@crmagnetics.com

\* UL Recognized up to 300 VDC

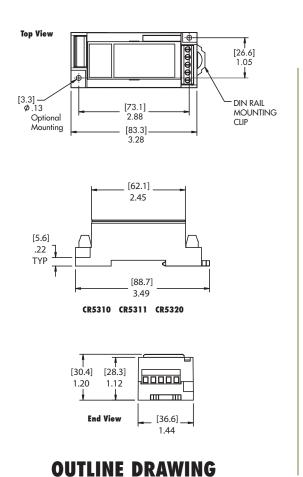


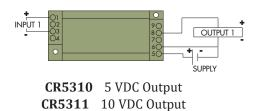


## DIN RAIL / PANEL MOUNT

#### **SPECIFICATIONS**

Basic Accuracy:	1.0 %	Supply Voltage:	. 24 VDC ±10%	
Linearity:	10% to 100% FS	Frequency Range:	DC only	
Thermal Drift:	500 PPM/°C	Output Load:	4-20 mADC - 0 to	500 Ω
Operating Temperature:	0°C to +50°C		0-5 VDC - 2K $\Omega$	or Greater
Installation Category:	CAT II	Relative Humidity:	5% to 95%, Non-	-Condensing
Isolation Voltage:	2500KVRMS/1mA/1Sec	Supply Current:		
Vibration Tested To:	IEC 60068-2-6,1995	CR5310:	. Typical 35mA	Max 40mA
Pollution Degree:	2	CR5320:	. Typical 35mA	Max 40mA
Altitude:	2000 meter max.	Torque Specs.:	. 3.0 inch lbs. (0.4	Nm)
Response Time:	250 ms. max.	Weight:	. 0.5 lbs.	
Insulation Voltage:	2500 VDC			
Cleaning:	Water-dampened cloth			







**CR5320** 4 - 20 mADC Output

# **CONNECTION DIAGRAM**

NOTE: The building installation must have a switch or circuit-breaker that is in close proximity and within easy reach of the operator. The switch or circuit breaker shall be marked as the disconnecting device for the equipment.



3500 Scarlet Oak Blvd. St. Louis MO USA 63122 V: 636-343-8518 F: 636-343-5119

Web: http://www.crmagnetics.com 49 E-mail: sales@crmagnetics.com